# INSTALLATION INSTRUCTIONS

# **VTOR Economy Series**Room VOC Transmitters



## **IMPORTANT WARNINGS**

- Only qualified trade installers should install this product
- This product is not intended for life-safety applications
- Do not install in hazardous or classified locations
- The installer is responsible for all applicable codes
- De-energize power supply prior to installation or service

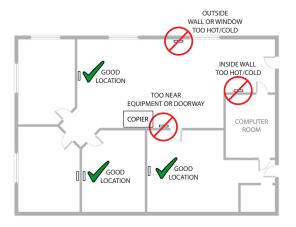
### PRODUCT APPLICATION LIMITATION:

Senva products are not designed for life or safety applications. Senva products are not intended for use in critical applications such as nuclear facilities, human implantable device or life support. Senva is not liable, in whole or in part, for any claims or damages arising from such uses.

# **INSTALLATION**

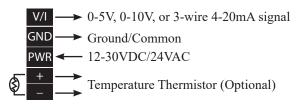
1. IMPORTANT! Locate sensor in an area away from ventilation sources and heat generating equipment and appliances. Sensor should be mounted at light switch height in a vertical orientation.

NOTE: Do not install sensor in multi-gang electrical boxes with line voltage or other electrical devices.

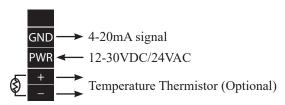


2. Wire sensor as shown.

#### <u>3-wire</u>:



#### 2-wire:



- 3. If installing in a junction box, check that provided insulation covers entire junction box opening to ensure reading accuracy.
- 4. Snap on screw covers to complete installation.

# **CALIBRATION**

No field calibration is necessary or recommended.

|  | TROUBLESHOOTING                    |   |  |
|--|------------------------------------|---|--|
|  | Symptom                            | Solution  |  |
|  | No output                          | Check wiring. Ensure power supply meets requirements.                                   |  |
|  | Temp<br>or VOC<br>reading<br>error | Verify control panel software is configured for correct output scaling.                 |  |
|  |                                    | Verify accuracy of test instrument. Observe installation guidelines                     |  |
|  |                                    | Verify unit is located away from sources of hot/cold.                                   |  |
|  |                                    | Install insulation foam gasket provided to prevent thermal conduction from inside wall. |  |

# **SPECIFICATIONS** 12-30VDC/24VAC(1), 24mA max **Power Supply** Analog outputs 0-10V, 0-5V, 2-wire or 3-wire 4-20mA Output Output scaling VOC intensity 0-500 (relative intensity) **Thermistor Options** Yes, see ordering table on left Type MOS Gas Ethanol **VOC Sensor Performance** Range 0-1000ppm of ethanol equivalent Response Time <10s Humidity Compensation Yes Dimensions 4.45"h x 2.7"w x 0.5"d (depth measured from wall) **Enclosure** Unit RH Rating 0 to 90% RH (operating);0- to 80% (storage)

(1) One side of transformer secondary is connected to signal common. Dedicated transformer is recommended. 15-30VDC/24VAC power supply voltage required for 10 Volt output.

CE

# **VOC READINGS**

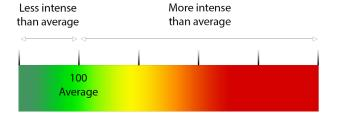
Compliance

The output of this product has been converted from a raw Ethanol concentration into an intensity value, ranging from 0-500. An environment with normal air quality will typically read about 100 on this scale (7.2mA when using 4-20mA scale, 2V on a 0-10V scale, or 1V on a 0-5V scale). Suggested control actions are listed below.

Upon initialization, the sensor will quickly adapt to the installation environment. However, for the first 1.5 hours of initialization, only large changes will be transmitted. After the first 1.5 hours, smaller changes will also be recognized. If initialization is done in polluted air, initialization may take longer.

This sensor does not detect absolute VOC, only changes in its intensity based on a 24 hour cycle. If multiple sensors have different histories, it may take 1 to 12 hours for their readings to converge.

| VOC Level | Suggested Action            |
|-----------|-----------------------------|
| 0-200     | None, air quality is good   |
| 200-300   | Ventilate, purify           |
| 300-500   | Ventilate, purify intensely |



# **VOC SOURCES**

Unit Temp Rating 14 to 122°F (-10 to 50°C) (operating) ;5 to 30°C (storage)

VOC means volatile organic compounds which can be found in a number of harmful and other gases, odors, and smoke. This product senses ethanol which is a product of many contaminants, some of which are listed below for reference.

| VOC Contaminant | Sources   |
|-----------------|---|
| Harmful Gases   | Paints, glues, solvents, furniture,<br>mattresses, carpet, flooring,<br>building products |
| Other gases     | Alcohol, cleaners, perfume, cooking smells  |
| Odors           | Rotten food, flatulence, breath, cosmetics, pet pee                                       |
| Smoke           | Cigarette smoke   |